### Pablo<sup>®</sup>

## CORNER OFFICE

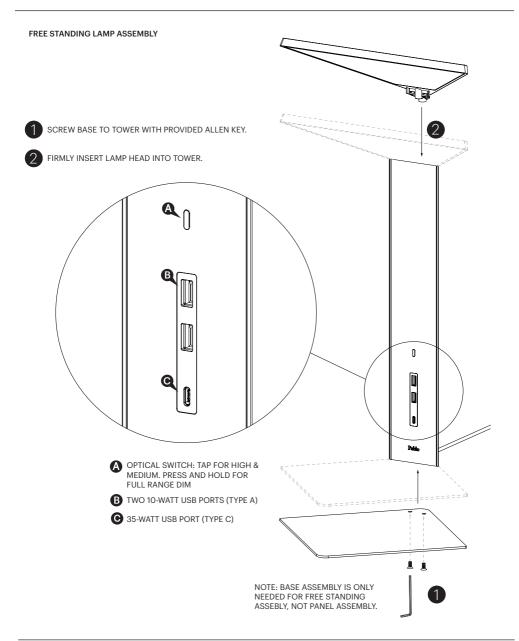
**ASSEMBLY & INSTALLATION INSTRUCTIONS** 

INFO@PABLODESIGNS.COM 888 MARIN STREET SAN FRANCISCO, CA 94124

PABLODESIGNS.COM



# ASSEMBLY INSTRUCTIONS Pablo<sup>®</sup>

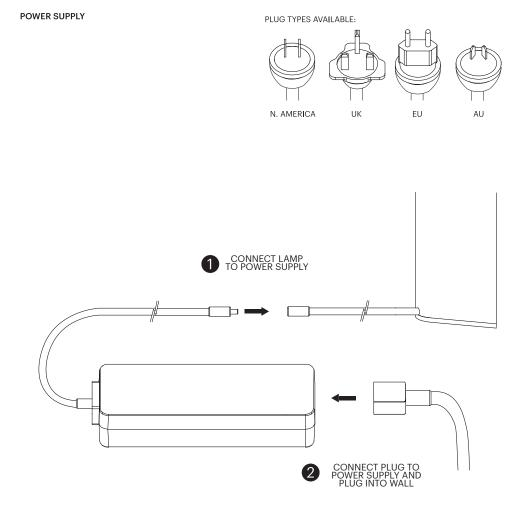


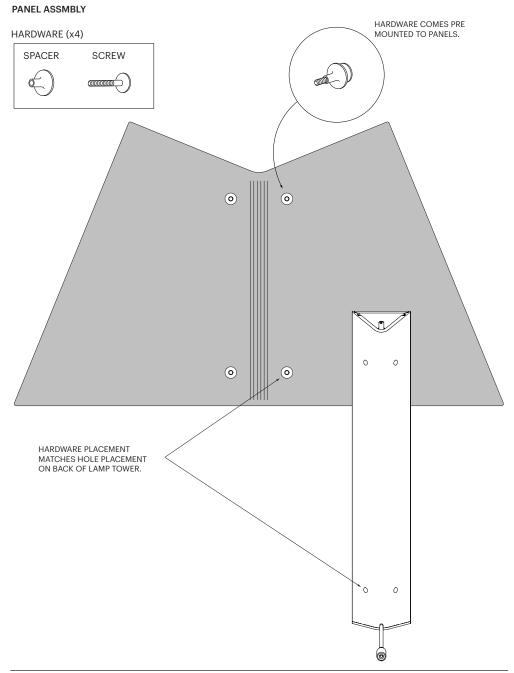
#### CARE INSTRUCTIONS

TOWER - WIPE WITH A DRY, LINT FREE CLOTH.

PANELS – TO REMOVE DUST AND SMALL DEBRIS: CLEAN WITH A SOFT HAIR BRUSH OR USE A VACUUM. TO REMOVE OTHER SUBSTANCES: USE A DAMP CLOTH AND IF NEEDED A MILD DETERGENT. AVOID AMMONIA-BASED CLEANERS.

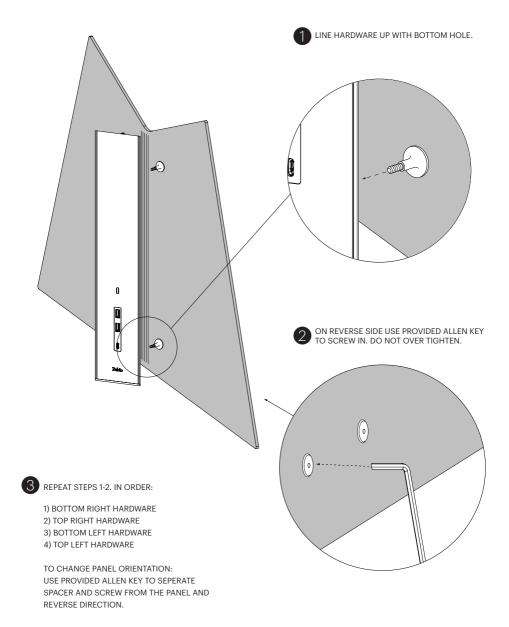
## Pablo<sup>®</sup>





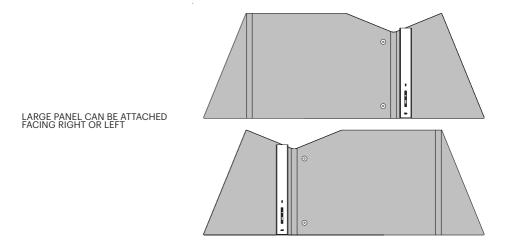
#### NOTE: STEPS ARE THE SAME FOR ALL PANEL SIZES

EITHER SIDE OF PANEL CAN BE USED.

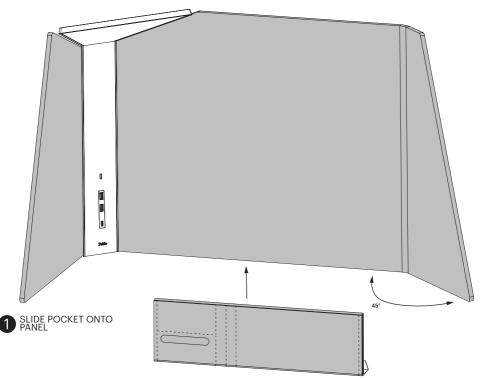


# ASSEMBLY INSTRUCTIONS Pablo<sup>®</sup>

#### CORNER OFFICE POCKET AND ADJUSTMENTS



POCKET ACCESSORY COMES STANDARD WITH 30" PANEL



#### CORNER OFFICE CONFIGURATION OPTIONS

